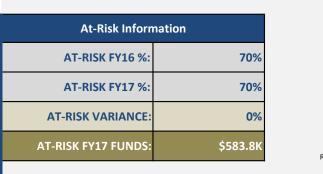
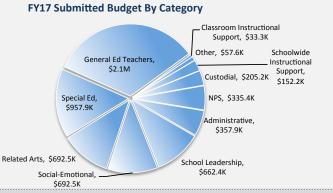
DISTRICT OF COLUMBIA

FISCAL YEAR 2017 (FY17) DCPS SUBMITTED SCHOOL BUDGET

To learn more about school budgets and to access interactive budget dashboards, visit DCPS Interactive Data Center, at dcpsdatacenter.com



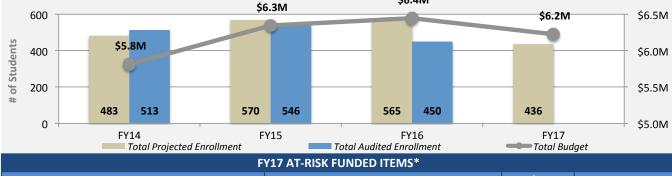




FY17 Projected Student Enrollment= 436 Students

Kelly Miller MS





Item	Category	# of FTEs	Cost
Extended Day/Year	Budget Priority	0.0) \$257.7K
Middle Grade Investment (MGI) Social-Emotional Support Funds	Budget Priority	0.0) \$100.0K
Middle Grade Investment (MGI) Teacher	Budget Priority	2.0) \$197.9K
Educational Supplies	Non-Personnel Services (NPS)	0.0) \$22.2K
Technology	Non-Personnel Services (NPS)	0.0) \$6.1K
*Items in the table above are also counted in the FY17 Comprehensive Budgeted Items table below. Total At-Risk I			: \$583.8K

FY17 COMPREHENSIVE LIST OF BUDGETED ITEMS					
Item	Category	# of FTEs	Cost		
Principal	School Leadership	1.0	\$167.3K		
Assistant Principal - Intervention (API)	School Leadership	1.0	\$132.2K		
Assistant Principal - Other	School Leadership	1.0	\$132.2K		
Assistant Principal - English Language Arts (ELA)	School Leadership	1.0	\$132.2K		
Dean of Students	School Leadership	1.0	\$98.6K		
Teacher - 6th Grade	General Education Teachers	4.0	\$395.7K		
Teacher - Computer	General Education Teachers	1.0	\$98.9K		
Teacher - English	General Education Teachers	4.0	\$395.7K		
Teacher - Math	General Education Teachers	3.0	\$296.8K		
Teacher - Reading	General Education Teachers	1.0	\$98.9K		
Teacher - Science (General)	General Education Teachers	3.0	\$296.8K		
Teacher - Social Studies	General Education Teachers	3.0	\$296.8K		
Teacher - Schoolwide Enrichment Model (SEM)	General Education Teachers	1.0	\$98.9K		
TLI Teacher Leader - English Language Arts (ELA)	General Education Teachers	1.0	\$98.9K		
Teacher - Communication & Education Support Program	Special Education Positions	1.0	\$98.9K		
Teacher - Behavior & Education Support Program	Special Education Positions	2.0	\$197.9K		

Item	Category	# of FTEs	Cost
Teacher - Inclusion/Resource Services	Special Education Positions	4.0	\$395.7
Teacher - Independence & Learning Support Progr	am Special Education Positions	1.0	\$98.9
Aide - Special Education	Special Education Positions	5.0	\$166.5
Teacher - Art	Related Arts	1.0	\$98.9
Teacher - Music	Related Arts	1.0	\$98.9
Teacher - Health/Physical Education	Related Arts	2.0	\$197.9
Teacher - World Language	Related Arts	2.0	\$197.9
Specialist - Library/Media	Related Arts	1.0	\$98.9
Aide - Instructional - Year Round (80hr)	Classroom Instructional Support Positions	1.0	\$33.3
Psychologist	Social-Emotional Positions	1.0	\$98.9
Social Worker	Social-Emotional Positions	4.0	\$395.7
Behavior Technician	Social-Emotional Positions	2.0	\$88.1
Coordinator - In-School Suspension (ISS)	Social-Emotional Positions	1.0	\$52.4
Attendance Counselor	Social-Emotional Positions	1.0	\$57.3
Instructional Coach - Math	Schoolwide Instructional Support Positions	1.0	\$98.9
Coordinator - Computer Lab/Technology	Schoolwide Instructional Support Positions	1.0	\$53.3
Administrative Officer	Administrative	2.0	\$171.2
Clerk	Administrative	1.0	\$40.8
Aide - Administrative	Administrative	1.0	\$53.4
Manager - Strategy & Logistics (MSL)	Administrative	1.0	\$92.4
Custodial Foreman	Custodial Staff	1.0	\$64.7
Custodian (RW-5)	Custodial Staff	2.0	\$100.5
Custodian (RW-3)	Custodial Staff	1.0	\$40.0
Administrative Premium (General)	Other	0.0	\$10.0
Custodial Overtime	Other	0.0	\$7.0
tinerant ELL Teacher	Other	0.0	\$40.6
Office Supplies	Non-Personnel Spending	0.0	\$5.0
Custodial Services	Non-Personnel Spending	0.0	\$15.0
Educational Supplies	Non-Personnel Spending	0.0	\$38.6
Recreational Materials	Non-Personnel Spending	0.0	\$4.4
Clothing and Uniforms	Non-Personnel Spending	0.0	\$2.0
Food and Provisions (Including Catering)	Non-Personnel Spending	0.0	\$4.0
Ed Tech and System Support	Non-Personnel Spending	0.0	\$6.1
Local Travel (Including Field Trips)	Non-Personnel Spending	0.0	\$1.2
Out of City Travel	Non-Personnel Spending	0.0	\$3.5
Professional Development	Non-Personnel Spending	0.0	\$10.0
Contractual Services	Non-Personnel Spending	0.0	\$130.0
Electronic Learning	Non-Personnel Spending	0.0	\$36.4
Equipment and Machinery (Large Purchases)	Non-Personnel Spending	0.0	\$40.0
Library Books	Non-Personnel Spending	0.0	\$8.
Ed Tech Software	Non-Personnel Spending	0.0	\$2.5
Middle Grades Exposures & Excursions	Non-Personnel Spending	0.0	\$23.0
Middle Grades Enrichment & Activities	Non-Personnel Spending	0.0	\$5.0
		otal FY17 Budget:	\$5.

For complete guidance on the budget development process,

please visit the Budget Development Guide website at www.dcpsschoolbudgetguide.com.