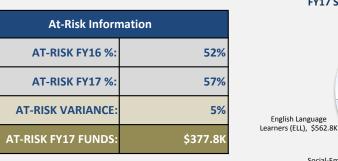
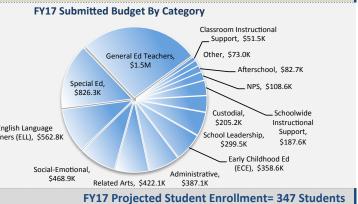
FISCAL YEAR 2017 (FY17) DCPS SUBMITTED SCHOOL BUDGET

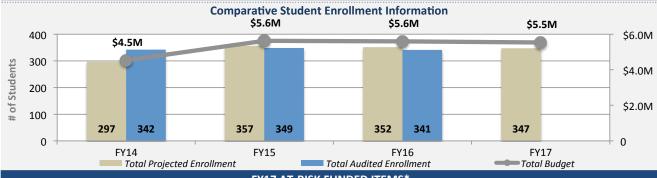
To learn more about school budgets and to access interactive budget dashboards, visit DCPS Interactive Data Center, at dcpsdatacenter.com





LaSalle-Backus EC

FY17 Total Budget = \$5.535M



FY17 A I-RISK FUNDED ITEMS*				
Item	Category		# of FTEs	Cost
Extended Day/Year	Budget Priority		0.0	\$49.0K
Middle Grade Investment (MGI) Social-Emotional Support Funds	Budget Priority		0.0	\$95.0K
Middle Grade Investment (MGI) Teacher	Budget Priority		2.0	\$187.6K
Afterschool	Extended Hours		0.0	\$26.4K
Educational Supplies	Non-Personnel Services (NPS)		0.0	\$15.9K
Technology	Non-Personnel Services (NPS)		0.0	\$4.0K
Items in the table above are also counted in the FY17 Comprehe	nsive Budaeted Items table below. Tot	al At-Risk I	Funded Items:	\$377.8K

FY17 COMPREHEN	SIVE LIST OF	BUDGETED	ITEMS

FY17 COMPREHENSIVE LIST OF BODGETED TIEWIS				
ltem	Category	# of FTEs	Cost	
Principal	School Leadership	1.0	\$167.3K	
Assistant Principal - English Language Arts (ELA)	School Leadership	1.0	\$132.2K	
Teacher - PK3	Early Childhood Education Positions (ECE)	1.0	\$93.8K	
Teacher - PK4	Early Childhood Education Positions (ECE)	1.0	\$93.8K	
Teacher - PK3/PK4 (Mixed Age)	Early Childhood Education Positions (ECE)	1.0	\$93.8K	
Aide - Early Childhood	Early Childhood Education Positions (ECE)	3.0	\$77.2K	
Teacher - Kindergarten	General Education Teachers	2.0	\$187.6K	
Teacher - 1st Grade	General Education Teachers	2.0	\$187.6K	
Teacher - 2nd Grade	General Education Teachers	1.0	\$93.8K	
Teacher - 3rd Grade	General Education Teachers	2.0	\$187.6K	
Teacher - 4th Grade	General Education Teachers	2.0	\$187.6K	
Teacher - 5th Grade	General Education Teachers	2.0	\$187.6K	
Teacher - 6th Grade	General Education Teachers	1.0	\$93.8K	
Teacher - Math	General Education Teachers	1.0	\$93.8K	
Teacher - Reading	General Education Teachers	1.0	\$93.8K	
Teacher - Science (General)	General Education Teachers	1.0	\$93.8K	
Teacher - Social Studies	General Education Teachers	1.0	\$93.8K	

Item	Category	# of FTEs	Cost
Teacher - Behavior & Education Support Program	Special Education Positions	2.0	\$187.6
Teacher - Inclusion/Resource Services	Special Education Positions	4.0	\$375.2
Teacher - Independence & Learning Support Program	Special Education Positions	1.0	\$93.8
Manager - Special Education (MSE)	Special Education Positions	1.0	\$92.4
Aide - Special Education	Special Education Positions	3.0	\$77.2
Teacher - ELL	English Language Learners Positions (ELL)	5.0	\$469.0
Guidance Counselor - 10mo (Bilingual)	English Language Learners Positions (ELL)	1.0	\$93.8
Teacher - Art	Related Arts	1.0	\$93.8
Teacher - Music	Related Arts	0.5	\$46.9
Teacher - Health/Physical Education	Related Arts	1.0	\$93.8
Teacher - World Language	Related Arts	1.0	\$93.8
Specialist - Library/Media	Related Arts	1.0	\$93.8
Aide - Kindergarten	Classroom Instructional Support Positions	2.0	\$51.5
Psychologist	Social-Emotional Positions	0.5	\$46.9
Social Worker	Social-Emotional Positions	2.0	\$187.6
Behavior Technician	Social-Emotional Positions	2.0	\$88.1
Guidance Counselor - 10mo	Social-Emotional Positions	1.0	\$93.8
Coordinator - In-School Suspension (ISS)	Social-Emotional Positions	1.0	\$52.4
Instructional Coach - English Language Arts (ELA)	Schoolwide Instructional Support Positions	1.0	\$93.8
Instructional Coach - Math	Schoolwide Instructional Support Positions	1.0	\$93.8
Administrative Officer	Administrative	1.0	\$85.6
Aide - Administrative	Administrative	1.0	\$53.4
Coordinator - Parent	Administrative	1.0	\$53.3
Director - Strategy & Logistics (DSL)	Administrative	1.0	\$113.1
Coordinator - Strategy & Logistics (CSL)	Administrative	1.0	\$81.8
Custodial Foreman	Custodial Staff	1.0	\$64.7
Custodian (RW-5)	Custodial Staff	2.0	\$100.5
Custodian (RW-3)	Custodial Staff	1.0	\$40.0
Afterschool Teacher	Afterschool Programs	0.0	\$35.6
Afterschool Aide	Afterschool Programs	0.0	\$39.2
Afterschool Administrative Aide	Afterschool Programs	0.0	\$7.8
Administrative Premium (General)	Other	0.0	\$69.0
Custodial Overtime	Other	0.0	\$4.0
Office Supplies	Non-Personnel Spending	0.0	\$6.2
Custodial Services	Non-Personnel Spending	0.0	\$12.0
Educational Supplies	Non-Personnel Spending	0.0	\$6.3
Recreational Materials	Non-Personnel Spending	0.0	\$2.2
Clothing and Uniforms	Non-Personnel Spending	0.0	\$1.7
Local Travel (Including Field Trips)	Non-Personnel Spending	0.0	\$2.1
Printing	Non-Personnel Spending	0.0	\$2.0
Electronic Learning	Non-Personnel Spending	0.0	\$23.5
Equipment and Machinery (Large Purchases)	Non-Personnel Spending	0.0	\$23.5
Library Books	Non-Personnel Spending	0.0	\$6.9
Textbooks	Non-Personnel Spending	0.0	\$2.6
Equipment and Machinery (Small Purchases)	Non-Personnel Spending	0.0	\$2.0
Middle Grades Exposures & Excursions	Non-Personnel Spending	0.0	\$23.0
Middle Grades Exposures & Excursions Middle Grades Enrichment & Activities	Non-Personnel Spending	0.0	
IVITUUE GLAUES ETHICHTHETIL & ACLIVILLES		al FY17 Budget:	\$5.0 \$5.5N

For complete guidance on the budget development process,

please visit the Budget Development Guide website at www.dcpsschoolbudgetguide.com.