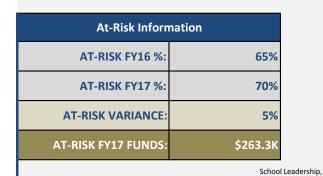
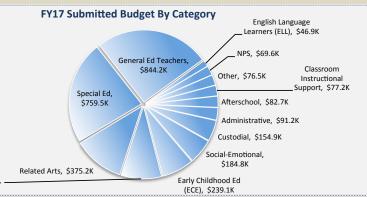
FISCAL YEAR 2017 (FY17) DCPS SUBMITTED SCHOOL BUDGET

Noyes ES

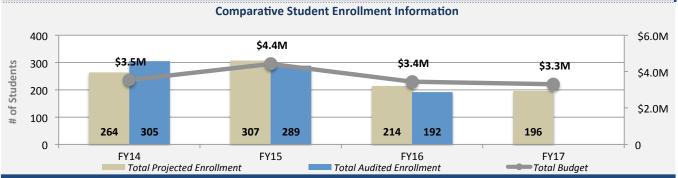
To learn more about school budgets and to access interactive budget dashboards, visit DCPS Interactive Data Center, at dcpsdatacenter.com





FY17 Total Budget = \$3.301M

FY17 Projected Student Enrollment= 196 Students



FY17 AT-RISK FUNDED ITEMS*					
Item	Category	# of FTEs	Cost		
Extended Day/Year	Budget Priority	0.0	\$33.3K		
TLI Teacher Leader	Budget Priority	1.0	\$93.8K		
Instructional Aide	Classroom Instructional Support	1.0	\$25.7K		
Behavior Technician	Social-Emotional	1.0	\$44.1K		
Afterschool	Extended Hours	0.0	\$51.0K		
Educational Supplies	Non-Personnel Services (NPS)	0.0	\$8.1K		
Technology	Non-Personnel Services (NPS)	0.0	\$7.3K		
Itams in the table above are also counted in the EV17 Comprehensive Budgeted Itams table below. Total At Disk Funded Itams:					

Items in the table above are also counted in the FY17 Comprehensive Budgeted Items table below.	Total At-Risk Funded Items:	\$263.3K

FY17 COMPREHENSIVE LIST OF BUDGETED ITEMS					
Item	Category	# of FTEs	Cost		
Principal	School Leadership	1.0	\$167.3K		
Assistant Principal - Math	School Leadership	1.0	\$132.2K		
Teacher - PK3	Early Childhood Education Positions (ECE)	1.0	\$93.8K		
Teacher - PK4	Early Childhood Education Positions (ECE)	1.0	\$93.8K		
Aide - Early Childhood	Early Childhood Education Positions (ECE)	2.0	\$51.5K		
Teacher - Kindergarten	General Education Teachers	2.0	\$187.6K		
Teacher - 1st Grade	General Education Teachers	1.0	\$93.8K		
Teacher - 2nd Grade	General Education Teachers	2.0	\$187.6K		
Teacher - 3rd Grade	General Education Teachers	1.0	\$93.8K		
Teacher - 4th Grade	General Education Teachers	1.0	\$93.8K		
Teacher - 5th Grade	General Education Teachers	1.0	\$93.8K		
TLI Teacher Leader - English Language Arts (ELA)	General Education Teachers	1.0	\$93.8K		
Teacher - Early Learning Support Program	Special Education Positions	3.0	\$281.4K		
Teacher - Inclusion/Resource Services	Special Education Positions	3.0	\$281.4K		



Item	Category	# of FTEs	Cost
Teacher - Specific Learning Support Program	Special Education Positions	1.0	\$93.8K
Aide - Special Education	Special Education Positions	4.0	\$102.9K
Teacher - ELL	English Language Learners Positions (ELL)	0.5	\$46.9K
Teacher - Art	Related Arts	1.0	\$93.8K
Teacher - Music	Related Arts	1.0	\$93.8K
Teacher - Health/Physical Education	Related Arts	1.0	\$93.8K
Teacher - World Language	Related Arts	0.5	\$46.9K
Specialist - Library/Media	Related Arts	0.5	\$46.9K
Aide - Kindergarten	Classroom Instructional Support Positions	2.0	\$51.5K
Aide - Instructional - (10mo)	Classroom Instructional Support Positions	1.0	\$25.7K
Psychologist	Social-Emotional Positions	0.5	\$46.9K
Social Worker	Social-Emotional Positions	1.0	\$93.8K
Behavior Technician	Social-Emotional Positions	1.0	\$44.1K
Business Manager	Administrative	0.5	\$37.8K
Aide - Administrative	Administrative	1.0	\$53.4K
Custodial Foreman	Custodial Staff	1.0	\$64.7K
Custodian (RW-5)	Custodial Staff	1.0	\$50.2K
Custodian (RW-3)	Custodial Staff	1.0	\$40.0K
Afterschool Teacher	Afterschool Programs	0.0	\$35.6K
Afterschool Aide	Afterschool Programs	0.0	\$39.2K
Afterschool Administrative Aide	Afterschool Programs	0.0	\$7.8K
Administrative Premium (General)	Other	0.0	\$71.1K
Custodial Overtime	Other	0.0	\$5.3K
Custodial Services	Non-Personnel Spending	0.0	\$10.0K
Health Supplies	Non-Personnel Spending	0.0	\$200
Educational Supplies	Non-Personnel Spending	0.0	\$4.7K
Local Travel (Including Field Trips)	Non-Personnel Spending	0.0	\$5.0K
Contractual Services	Non-Personnel Spending	0.0	\$28.0K
Electronic Learning	Non-Personnel Spending	0.0	\$12.8K
Library Books	Non-Personnel Spending	0.0	\$3.9K
Equipment and Machinery (Small Purchases)	Non-Personnel Spending	0.0	\$5.0K
	Tot	al FY17 Budget:	\$3.3M

For complete guidance on the budget development process, please visit the Budget Development Guide website at www.dcpsschoolbudgetguide.com.