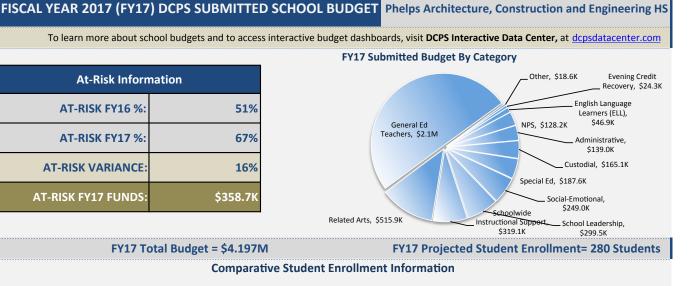
\$4.5M

DISTRICT OF COLUMBIA PUBLIC SCHOOLS





600


Teacher - JROTC (Junior)

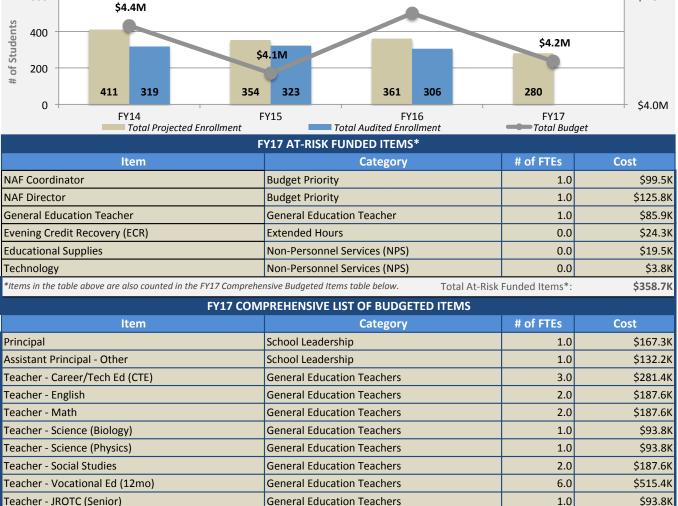
TLI Teacher Leader - Math

TLI Teacher Leader - Science

TLI Teacher Leader - Social Studies

TLI Teacher Leader - English Language Arts (ELA)





General Education Teachers

General Education Teachers

General Education Teachers

General Education Teachers

General Education Teachers

\$87.5K

\$93.8K

\$93.8K

\$93.8K

\$93.8K

1.0

1.0

1.0

1.0

1.0

| DISTRICT OF COLUMBIA | | | 4/19/16 |
|---|--|-----------------|----------|
| Item | Category | # of FTEs | Cost |
| Teacher - Inclusion/Resource Services | Special Education Positions | 2.0 | \$187.6K |
| Teacher - ELL | English Language Learners Positions (ELL) | 0.5 | \$46.9K |
| Teacher - Art | Related Arts | 1.0 | \$93.8K |
| Teacher - Music | Related Arts | 1.0 | \$93.8K |
| Teacher - Health/Physical Education | Related Arts | 1.0 | \$93.8K |
| Teacher - World Language | Related Arts | 2.0 | \$187.6K |
| Specialist - Library/Media | Related Arts | 0.5 | \$46.9K |
| Psychologist | Social-Emotional Positions | 0.5 | \$46.9K |
| Social Worker | Social-Emotional Positions | 1.0 | \$93.8K |
| Guidance Counselor - 11mo | Social-Emotional Positions | 1.0 | \$108.3K |
| Instructional Coach - English Language Arts (ELA) | Schoolwide Instructional Support Positions | 1.0 | \$93.8K |
| Director - NAF Academy | Schoolwide Instructional Support Positions | 1.0 | \$125.8K |
| Coordinator - NAF Academy | Schoolwide Instructional Support Positions | 1.0 | \$99.5K |
| Administrative Officer | Administrative | 1.0 | \$85.6K |
| Aide - Administrative | Administrative | 1.0 | \$53.4K |
| Custodial Foreman | Custodial Staff | 1.0 | \$64.7K |
| Custodian (RW-5) | Custodial Staff | 2.0 | \$100.5K |
| Evening Credit Recovery (ECR) | Evening Credit Recovery (ECR) | 0.0 | \$24.3K |
| Administrative Premium (General) | Other | 0.0 | \$18.6K |
| Office Supplies | Non-Personnel Spending | 0.0 | \$12.5K |
| Custodial Services | Non-Personnel Spending | 0.0 | \$7.7K |
| Educational Supplies | Non-Personnel Spending | 0.0 | \$21.9K |
| Recreational Materials | Non-Personnel Spending | 0.0 | \$4.2K |
| Clothing and Uniforms | Non-Personnel Spending | 0.0 | \$5.5K |
| Local Travel (Including Field Trips) | Non-Personnel Spending | 0.0 | \$4.0K |
| Out of City Travel | Non-Personnel Spending | 0.0 | \$20.2K |
| Professional Development | Non-Personnel Spending | 0.0 | \$250 |
| Contractual Services | Non-Personnel Spending | 0.0 | \$6.6K |
| Advertising | Non-Personnel Spending | 0.0 | \$2.5K |
| Conference Fees (Out of City) | Non-Personnel Spending | 0.0 | \$6.5K |
| Library Books | Non-Personnel Spending | 0.0 | \$5.6K |
| Equipment and Machinery (Small Purchases) | Non-Personnel Spending | 0.0 | \$30.8K |
| | Tota | al FY17 Budget: | \$4.2M |

For complete guidance on the budget development process,

please visit the Budget Development Guide website at www.dcpsschoolbudgetguide.com.