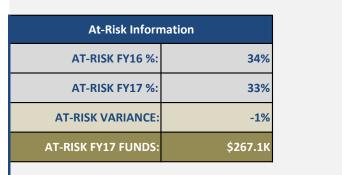
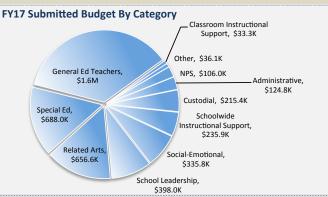
## FISCAL YEAR 2017 (FY17) DCPS SUBMITTED SCHOOL BUDGET

Stuart-Hobson MS

To learn more about school budgets and to access interactive budget dashboards, visit DCPS Interactive Data Center, at dcpsdatacenter.com

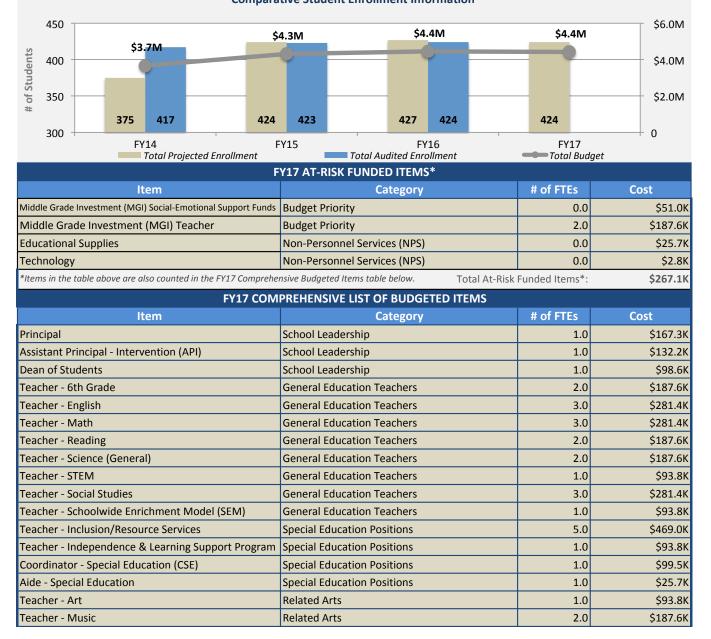




FY17 Projected Student Enrollment= 424 Students

FY17 Total Budget = \$4.425M

Comparative Student Enrollment Information



Item	Category	# of FTEs	Cost
Teacher - Health/Physical Education	Related Arts	2.0	\$187.6K
Teacher - World Language	Related Arts	1.0	\$93.8K
Specialist - Library/Media	Related Arts	1.0	\$93.8K
Aide - Instructional - Year Round (80hr)	Classroom Instructional Support Positions	1.0	\$33.3K
Psychologist	Social-Emotional Positions	0.5	\$46.9K
Social Worker	Social-Emotional Positions	1.0	\$93.8K
Behavior Technician	Social-Emotional Positions	1.0	\$44.1K
Guidance Counselor - 10mo	Social-Emotional Positions	1.0	\$93.8K
Attendance Counselor	Social-Emotional Positions	1.0	\$57.3K
Instructional Coach - English Language Arts (ELA)	Schoolwide Instructional Support Positions	1.0	\$93.8K
Instructional Coach - Math	Schoolwide Instructional Support Positions	1.0	\$93.8K
Aide - Computer Lab	Schoolwide Instructional Support Positions	1.0	\$48.3K
Business Manager	Administrative	0.5	\$37.8K
Registrar	Administrative	1.0	\$46.1K
Clerk	Administrative	1.0	\$40.8K
Custodial Foreman	Custodial Staff	1.0	\$64.7K
Custodian (RW-5)	Custodial Staff	3.0	\$150.7K
Administrative Premium (General)	Other	0.0	\$15.9k
Custodial Overtime	Other	0.0	\$8.0K
Itinerant ELL Teacher	Other	0.0	\$12.2K
Office Supplies	Non-Personnel Spending	0.0	\$15.0K
Custodial Services	Non-Personnel Spending	0.0	\$12.4K
Health Supplies	Non-Personnel Spending	0.0	\$1.7K
Educational Supplies	Non-Personnel Spending	0.0	\$5.3K
Recreational Materials	Non-Personnel Spending	0.0	\$3.0K
Ed Tech and System Support	Non-Personnel Spending	0.0	\$2.8K
Electronic Learning	Non-Personnel Spending	0.0	\$22.4K
Library Books	Non-Personnel Spending	0.0	\$8.5K
Equipment and Machinery (Small Purchases)	Non-Personnel Spending	0.0	\$6.9K
Middle Grades Exposures & Excursions	Non-Personnel Spending	0.0	\$23.0K
Middle Grades Enrichment & Activities	Non-Personnel Spending	0.0	\$5.0K
	Tota	al FY17 Budget:	\$4.4M

For complete guidance on the budget development process,

please visit the Budget Development Guide website at www.dcpsschoolbudgetguide.com.