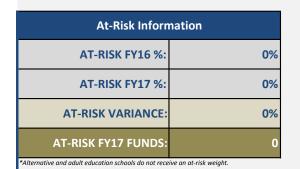
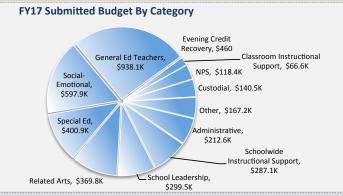


FISCAL YEAR 2017 (FY17) DCPS SUBMITTED SCHOOL BUDGET

Washington Metropolitan HS

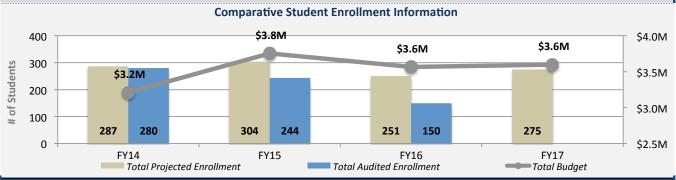
To learn more about school budgets and to access interactive budget dashboards, visit DCPS Interactive Data Center, at dcpsdatacenter.com





FY17 Total Budget = \$3.599M

FY17 Projected Student Enrollment= 275 Students



FY17 COMPREHENSIVE LIST OF BUDGETED ITEMS				
ltem	Category	# of FTEs	Cost	
Principal	School Leadership	1.0	\$167.3K	
Assistant Principal - English Language Arts (ELA)	School Leadership	1.0	\$132.2K	
Teacher - Computer	General Education Teachers	1.0	\$93.8K	
Teacher - English	General Education Teachers	2.0	\$187.6K	
Teacher - Math	General Education Teachers	2.0	\$187.6K	
Teacher - Science (General)	General Education Teachers	2.0	\$187.6K	
Teacher - Social Studies	General Education Teachers	2.0	\$187.6K	
TLI Teacher Leader - Math	General Education Teachers	1.0	\$93.8K	
Teacher - Behavior & Education Support Program	Special Education Positions	1.0	\$93.8K	
Teacher - Inclusion/Resource Services	Special Education Positions	3.0	\$281.4K	
Aide - Special Education	Special Education Positions	1.0	\$25.7K	
Teacher - Art	Related Arts	1.0	\$93.8K	
Teacher - Health/Physical Education	Related Arts	1.0	\$93.8K	
Teacher - World Language	Related Arts	1.0	\$93.8K	
Specialist - Library/Media	Related Arts	0.5	\$46.9K	
Aide - Library/Technology	Related Arts	1.0	\$41.5K	
Aide - Instructional - Year Round (80hr)	Classroom Instructional Support Positions	2.0	\$66.6K	
Psychologist	Social-Emotional Positions	0.5	\$46.9K	
Social Worker	Social-Emotional Positions	2.0	\$187.6K	
Behavior Technician	Social-Emotional Positions	2.0	\$88.1K	
Guidance Counselor - 11mo	Social-Emotional Positions	1.0	\$108.3K	
Coordinator - In-School Suspension (ISS)	Social-Emotional Positions	1.0	\$52.4K	
Attendance Counselor	Social-Emotional Positions	2.0	\$114.5K	
Instructional Coach - English Language Arts (ELA)	Schoolwide Instructional Support Positions	1.0	\$93.8K	



Item	Category	# of FTEs	Cost
Coordinator - Program	Schoolwide Instructional Support Positions	1.0	\$99.5K
Specialist - Reading	Schoolwide Instructional Support Positions	1.0	\$93.8K
Registrar	Administrative	1.0	\$46.1K
Aide - Administrative	Administrative	1.0	\$53.4K
Director - Strategy & Logistics (DSL)	Administrative	1.0	\$113.1K
Custodian (RW-5)	Custodial Staff	2.0	\$100.5K
Custodian (RW-3)	Custodial Staff	1.0	\$40.0K
Evening Credit Recovery (ECR)	Evening Credit Recovery (ECR)	0.0	\$460
Administrative Premium (General)	Other	0.0	\$12.2K
Custodial Overtime	Other	0.0	\$5.0K
Pathways Programming	Other	0.0	\$150.0K
Office Supplies	Non-Personnel Spending	0.0	\$20.0K
Custodial Services	Non-Personnel Spending	0.0	\$10.1K
Educational Supplies	Non-Personnel Spending	0.0	\$24.1K
Recreational Materials	Non-Personnel Spending	0.0	\$4.1K
Ed Tech and System Support	Non-Personnel Spending	0.0	\$4.5K
Local Travel (Including Field Trips)	Non-Personnel Spending	0.0	\$3.0K
Out of City Travel	Non-Personnel Spending	0.0	\$5.0K
Professional Development	Non-Personnel Spending	0.0	\$7.9K
Contractual Services	Non-Personnel Spending	0.0	\$14.5K
Printing	Non-Personnel Spending	0.0	\$1.0K
Electronic Learning	Non-Personnel Spending	0.0	\$1.0K
Conference Fees (Out of City)	Non-Personnel Spending	0.0	\$1.0K
Equipment and Machinery (Large Purchases)	Non-Personnel Spending	0.0	\$7.0K
Library Books	Non-Personnel Spending	0.0	\$5.5K
Equipment and Machinery (Small Purchases)	Non-Personnel Spending	0.0	\$9.0K
Ed Tech Software	Non-Personnel Spending	0.0	\$635
Tot			\$3.6M

For complete guidance on the budget development process,

 $please\ visit\ the\ Budget\ Development\ Guide\ website\ at\ www.dcpsschoolbudgetguide.com.$