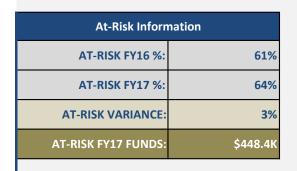
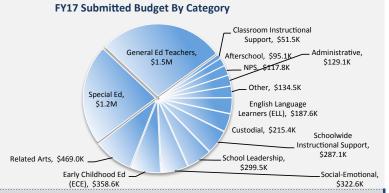
FISCAL YEAR 2017 (FY17) DCPS SUBMITTED SCHOOL BUDGET

Whittier EC

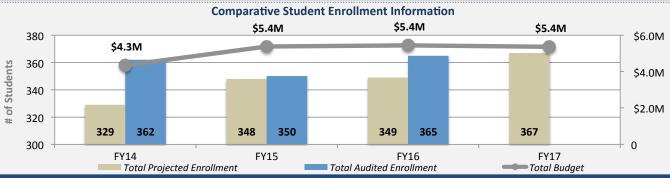
To learn more about school budgets and to access interactive budget dashboards, visit DCPS Interactive Data Center, at dcpsdatacenter.com





FY17 Total Budget = \$5.364M

FY17 Projected Student Enrollment= 367 Students



FY17 AT-RISK FUNDED ITEMS*					
Item	Category	# of FTEs	Cost		
Extended Day/Year	Budget Priority	0.0	\$181.4K		
Middle Grade Investment (MGI) Social-Emotional Support Funds	Budget Priority	0.0	\$100.0K		
Middle Grade Investment (MGI) Teacher	Budget Priority	1.4	\$134.6K		
Afterschool	Extended Hours	0.0	\$10.7K		
Educational Supplies	Non-Personnel Services (NPS)	0.0	\$17.0K		
Technology	Non-Personnel Services (NPS)	0.0	\$4.7K		

*Items in the table above are also counted in the FY17 Comprehensive Budgeted Items table below.

Total At-Risk Funded Items*:	\$448.4K
------------------------------	----------

FY17 COMPREHENSIVE LIST OF BUDGETED ITEMS				
Item	Category	# of FTEs	Cost	
Principal	School Leadership	1.0	\$167.3K	
Assistant Principal - Special Education	School Leadership	1.0	\$132.2K	
Teacher - PK3	Early Childhood Education Positions (ECE)	1.0	\$93.8K	
Teacher - PK4	Early Childhood Education Positions (ECE)	1.0	\$93.8K	
Teacher - PK3/PK4 (Mixed Age)	Early Childhood Education Positions (ECE)	1.0	\$93.8K	
Aide - Early Childhood	Early Childhood Education Positions (ECE)	3.0	\$77.2K	
Teacher - Kindergarten	General Education Teachers	2.0	\$187.6K	
Teacher - 1st Grade	General Education Teachers	2.0	\$187.6K	
Teacher - 2nd Grade	General Education Teachers	2.0	\$187.6K	
Teacher - 3rd Grade	General Education Teachers	2.0	\$187.6K	
Teacher - 4th Grade	General Education Teachers	2.0	\$187.6K	
Teacher - 5th Grade	General Education Teachers	2.0	\$187.6K	
Teacher - English	General Education Teachers	1.0	\$93.8K	
Teacher - Math	General Education Teachers	1.0	\$93.8K	
Teacher - Science (General)	General Education Teachers	1.0	\$93.8K	



Item	Category	# of FTEs	Cost
Teacher - Social Studies	General Education Teachers	1.0	\$93.8K
Teacher - Early Learning Support Program	Special Education Positions	1.0	\$93.8K
Teacher - Communication & Education Support Program	Special Education Positions	3.0	\$281.4K
Teacher - Early Childhood Communication & Education Support Program	Special Education Positions	1.0	\$93.8K
Teacher - Inclusion/Resource Services	Special Education Positions	5.0	\$469.0K
Aide - Special Education	Special Education Positions	10.0	\$257.3K
Teacher - ELL	English Language Learners Positions (ELL)	2.0	\$187.6K
Teacher - Art	Related Arts	1.0	\$93.8k
Teacher - Music	Related Arts	1.0	\$93.8k
Teacher - Health/Physical Education	Related Arts	1.0	\$93.8k
Teacher - World Language	Related Arts	1.0	\$93.8k
Specialist - Library/Media	Related Arts	1.0	\$93.8k
Aide - Kindergarten	Classroom Instructional Support Positions	2.0	\$51.5k
Psychologist	Social-Emotional Positions	0.5	\$46.9k
Social Worker	Social-Emotional Positions	1.0	\$93.8k
Behavior Technician	Social-Emotional Positions	2.0	\$88.1
Guidance Counselor - 10mo	Social-Emotional Positions	1.0	\$93.8k
Instructional Coach - English Language Arts (ELA)	Schoolwide Instructional Support Positions	1.0	\$93.8k
Instructional Coach - Math	Schoolwide Instructional Support Positions	1.0	\$93.8k
Coordinator - Program	Schoolwide Instructional Support Positions	1.0	\$99.5k
Business Manager	Administrative	1.0	\$75.7k
Aide - Administrative	Administrative	1.0	\$53.4k
Custodial Foreman	Custodial Staff	1.0	\$64.7k
Custodian (RW-5)	Custodial Staff	3.0	\$150.7k
Afterschool Teacher	Afterschool Programs	0.0	\$41.5k
Afterschool Aide	Afterschool Programs	0.0	\$45.8k
Afterschool Administrative Aide	Afterschool Programs	0.0	\$7.8k
Administrative Premium (General)	Other	0.0	\$134.5k
Office Supplies	Non-Personnel Spending	0.0	\$2.0k
Custodial Services	Non-Personnel Spending	0.0	\$4.8k
Educational Supplies	Non-Personnel Spending	0.0	\$11.6k
Clothing and Uniforms	Non-Personnel Spending	0.0	\$2.0k
Ed Tech and System Support	Non-Personnel Spending	0.0	\$4.7k
Local Travel (Including Field Trips)	Non-Personnel Spending	0.0	\$3.3k
Professional Development	Non-Personnel Spending	0.0	\$10.0k
Contractual Services	Non-Personnel Spending	0.0	\$25.0k
Electronic Learning	Non-Personnel Spending	0.0	\$19.0k
Library Books	Non-Personnel Spending	0.0	\$7.3k
Middle Grades Exposures & Excursions	Non-Personnel Spending	0.0	\$23.0k
Middle Grades Enrichment & Activities	Non-Personnel Spending	0.0	\$5.0K

For complete guidance on the budget development process, please visit the Budget Development Guide website at www.dcpsschoolbudgetguide.com.